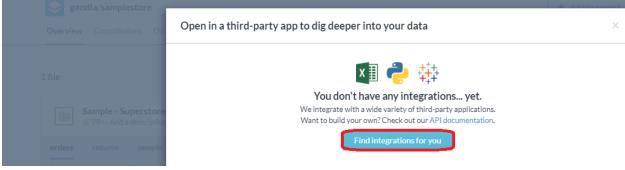
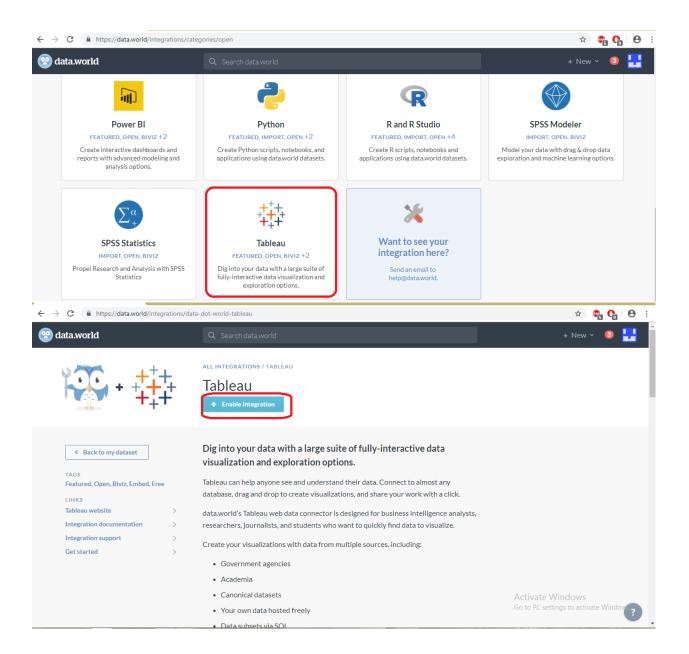
How to Integrate Tableau with Website (data world):

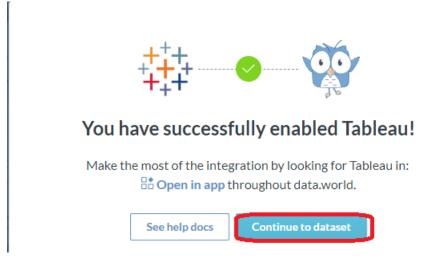
- 1) Register yourself in data world website
- 2) Load some sample data "superstore" in website
- 3) Click on this button, shown in below screen

← → C	\$
🗰 Apps 🛐 Service Central 🛐 ITIL Homepage J Se 🎯 Citrix XenApp - Ap 🧧 MSTR 🕫 SAS - Claim Form 📒 Tableau	
Constraints Constr	
sopireddymstr7/superstore 🗊 + A	dd to project 🔠 Launch workspace >
Overview Contributors Discussion Activity Settings	Open in app 🔲 Bookmark
Superstore	About this dataset Edit
Add a description	SHARED WITH
	CREATED 15 minutes ago by
SUMMARY	@gopireddymstr7 UPDATED 14 minutes ago · All
+ Add a summary with images, links, and custom formatting	activity
	VERSION 4c352986 SIZE 3.21 MB · Download
	TAGS + Add tags
1 file Sort - 🗄 📃 + Add data	LICENSE + Add a license
Sample - Superstore.xls	DICTIONARY 1 file, 25 columns · View
Sample - Superstore.xls	
🚳 samplestore - dataset by gandla 🗙 💽 Discover the data.world Web Dat 🗙 🕂	
← → C	
gandla/samplestore	- Add to project
Open in a third-party app to dig deeper into your data	×









 ← → C https://data.world/gopireddymstr7/superstore Apps Service Central ITIL Homepage [Se Cirix XenApp 	- Ap 🧧 MSTR 💵 SAS - Claim Form 📒 Tableau			☆
😨 data.world	Q Search data.world]	+ New
overview Contributors Discussion Activ	ity Settings	+	Add to project	
Superstore Add a description			About this d	A No one
SUMMARY + Add a summary with images, links, and custom formatting			UPDATED	activity
1 file	Se	ort - 🗇 😑 🕇 Add data	SIZE TAGS LICENSE DICTIONARY	3.21 MB · Download + Add tags + Add a license 1 file, 25 columns · View
Sample - Superstore.xls A 99+ - Add a description		View 📕 📑	DICHONARY	1 HC, 25 COMMIS' VICW

Open in a third-party app to d	g deeper into your data	×
MY INTEGRATIONS	Click on Tableau	EXPLORE MORE INTEGRATIONS

🙀 Get started with Tableau

The data.world Tableau Web Data Connector is designed for business intelligence analysts, researchers, journalists, and students who want to quickly find data to visualize. Tableau can automatically keep everything in sync to ensure your visualizations use the freshest data. Learn more

Install and open Tableau or Tableau Public v10+

Navigate to Connect > To a Server > Web Data Connector

Enter the connector URL:

https://tableau.data.world/?dataset_name=gopireddymstr7%2Fsup

Learn more

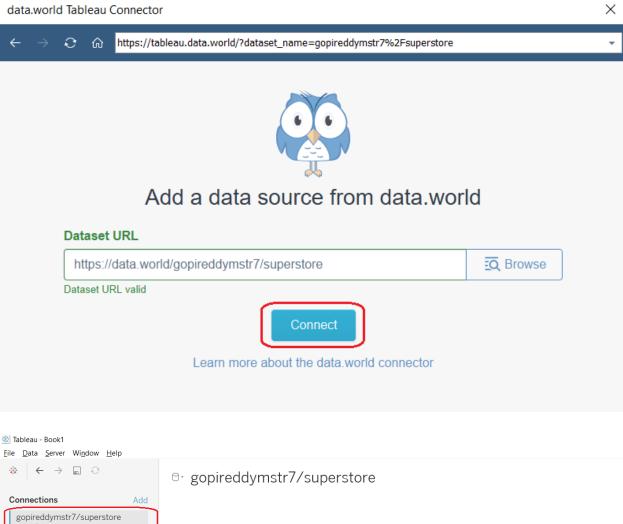
Done

Copy

Copied url will represent your file, which you uploaded in data world.

- 4) Open tableau desktop and connect to "web data connector"
- 5) Provide the username & password, which you registered in data world in below screen

Loading https://data.world/embed/oauth-authorize?client_id=data-dot-world-tableau&code_challenge=QFA0	×
$\leftarrow \rightarrow \mathbf{x}$ $\widehat{\mathbf{w}}$ _method=S256&redirect_uri=https://tableau.data.world/&state=42fcd100-79e4-11e9-a52a-51da35013f84	•
data.world	^
Sign in to data.world to authorize Tableau	
Username or email address Password	
Forgot password?	
Sign in	
New to data.world? Sign up now	



⇔ ← → ⊡ ☉		8. gopireddymstr7/superstore	
Connections gopireddymstr7/superstore Web Data	Add		
Table	Q		
III orders			
III people			Drag tables here
⊞ returns			
		I Sort fields Data source order ▼	

